

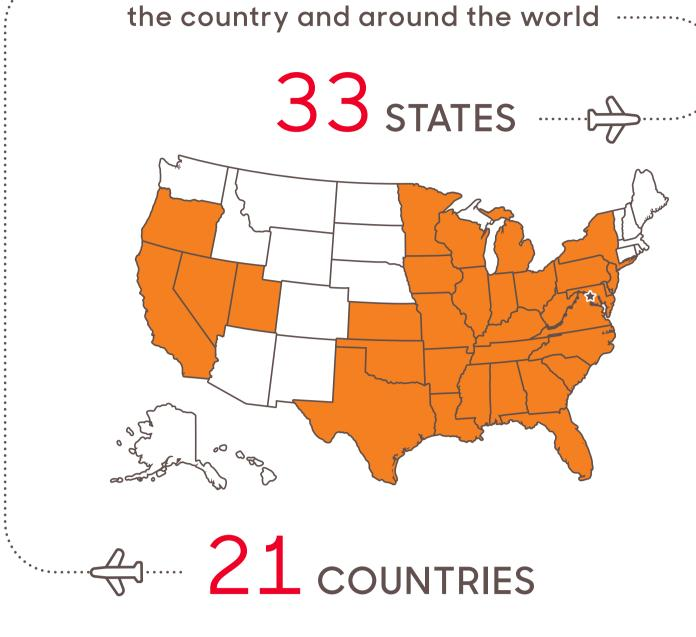
DIVISION OF COLORECTAL & PELVIC RECONSTRUCTIVE SURGERY

A Look Back at the First Year



month. Here's a look back at the team's accomplishments as the first integrated center for pediatric colorectal care in the mid-Atlantic region.








M Brazil **Australia** Egypt

Presented virtual educational sessions

to hundreds of providers in:



malformations patient with cloacal exstrophy

surgical techniques to improve care.

Advancements include:

A new postoperative protocol which avoids routine dilations following repair of an

imperforate anus/anorectal

malformation

A new type of colostomy

for newborn anorectal

A new approach to the

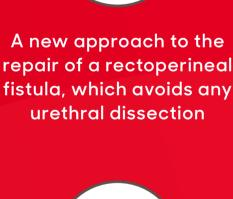
repair of a rectovestibular

fistula, which avoids a

perineal body incision



Newly published results of success following reoperations for patients who have previously undergone an unsuccessful repair of their anorectal malformation. This has given many such patients their potential to



A new approach to the newborn operation for a

Increased ability to diagnose

prenatal colorectal issues

Modification of the urethral

part of the reconstruction

for cloacas which improves

cosmesis and the ability to

catheterize if needed



Cared for conditions including: Anorectal malformations Spinal anomalies

RESULTS

Congential gynecologic problems

Cloacal malformations

Hirschsprung disease

Motility disorders

Functional constipation

Perineal trauma and more

- Inpatient Care Core Team **Physician Assistants** Neurosurgeons Administrative Support Team
 - Radiologists Registered Nurses
 - Schedulers
 - Urologists



- Child Life Specialists Colorectal Surgeons

To learn more about colorectal and pelvic reconstruction visit ChildrensNational.org/Colorectal

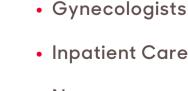


Advance Practice Providers:

Nurse Practitioners and

- Gl Motility Specialists
- Surgical Coordinators/





The team has grown to include:

